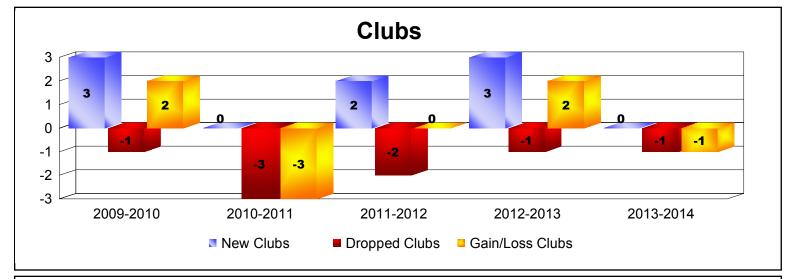
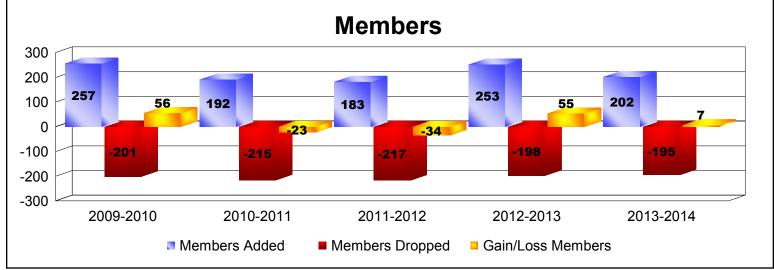
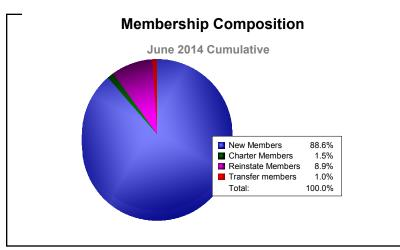
District LD 9

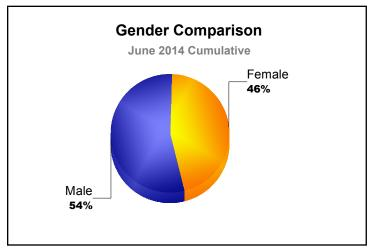
As of June 2014 Cumulative

Year	New Clubs	Dropped Clubs	Gain/ Loss Clubs	New Members	Charter Members	Reinstate Members	Transfer Members	Total Member Added	Total Members Dropped	Gain/ Loss Members
2009-2010	3	-1	2	159	72	19	7	257	-201	56
2010-2011	0	-3	-3	186	0	2	4	192	-215	-23
2011-2012	2	-2	0	129	48	3	3	183	-217	-34
2012-2013	3	-1	2	166	76	7	4	253	-198	55
2013-2014	0	-1	-1	179	3	18	2	202	-195	7
Average	2	-2	0	164	40	10	4	217	-205	12









MBR0065 Page 1 of 1 9/2/2014 12:29:19PM